MASTERCLASS[®]

The Timeless Collection





Established 1975 and Made in the UK



We have come a long way since we started our journey over 50 years ago and we are extremely proud of our heritage. What began as a one-man start up using secondhand machinery to manufacture furniture for friends and family, has now evolved into a successful second generation business with a combined manufacturing space, across two plants, of 200,000 square feet and over 250 members of staff.

We believe that you shouldn't have to compromise when it comes to your dream kitchen, that's why our attention to detail and passion for what we do has helped shape our unique and guintessential range of furniture that we offer our customers today.







Award Winning Kitchens

With over 16,000 different cabinet configurations and such a wide and varied range of furniture to choose from, it's no wonder we have picked up some awards along the way.

Choice is at the heart of every Masterclass kitchen design and with 22 ranges, 68 colours and 329 possible combinations to choose from, the journey to creating your dream kitchen begins here...

It Starts with a Conversation

We only supply our furniture through a network of approved and appointed kitchen specialists, who have the knowledge and skills to ensure you get the very best from your Masterclass Kitchen.

They will ask you to complete a kitchen wish list to highlight all of the things you ideally want from your new kitchen, before creating a design that's right for you, your lifestyle and your budget. Masterclass Kitchens are individually manufactured for each and every one of our customers, so it is unique to you and your individual space.

Find your nearest showroom using our website.






Where Memories are Made

The kitchen is so much more than just a place to cook. It has fast become the heart of the home and the hub of family life.

Whether it's enjoying breakfast on a sunny morning, relaxing with mid-afternoon tea, or catching up on the day's events sharing a meal with family and friends, your Masterclass kitchen will create memories that will last a lifetime and we hope they will be good ones.

Don't forget to share your very best memories with us on social media.







Country Dresser with Bi-Fold Doors

IN PORTLAND OAK

The Signature Collection

Quintessentially Masterclass, The Signature Collection is so much more than a range of highly desirable and iconic pieces of furniture. It is a lifestyle choice, committed to giving you the best possible experience when selecting what goes into your new kitchen.

A range of innovative, design-led storage solutions that are not only practical but beautifully bespoke in appearance. Which one will be your favourite?







Get the look

With ever changing trends and so many different things to take into consideration, we have carefully set out to create a brochure that is full of inspiration and design ideas, which will allow you to discover your dream kitchen.

To achieve your desired look, let us walk you through a variety of combinations that bring together colour, texture and design elements in ways that will set your kitchen apart. After all, we have spent over 50 years honing our craft and perfecting our range. Rest assured, you are in safe hands.

Discover a wide range of mix and match design options within each colour palette, including warming woods, striking stone and marble effect ranges, and modern flat slab-styled kitchens. You can then select the perfect storage and design features for your kitchen from the Signature Collection at the back of the brochure.

Let's talk about colour...

CHOOSING YOUR PERFECT COLOUR, TEXTURE AND FINISH

We have created a diverse colour palette that allows you to reflect your personality within your new kitchen.

Step 1

Our Cool and Warm palettes are the perfect starting point. Create a neutral scheme by mixing, matching, or contrasting warm and cool tones, or style your kitchen with a base colour and enhance it with an accent, texture, or both for impact.

SLATE

Step 2

Be bold and embrace your favourite accent colour to bring flair and excitement to your design. It's the perfect way to personalise your kitchen and make it truly stand out.

BLUE

Step 3

Add depth and glamour to your kitchen with textured elements such as stone, marble, timber, or a metallic-effect finishes. Many also come as matching worksurfaces, splashbacks, and upstands, shown in the range finder at the back of the brochure.

ROSE

BLUSH

Step 4

Finally, choosing a handle in a complementary or contrasting finish will define your style and make a real design statement.











Step 3 Add some texture













Striking Stones and Marbles









PORCELANA GOLD Striking Stones and Marbles

LEVANTE MARBLE

CARRARA MARBLE Magical Metallics

SILVER SHADOW

STORM CLOUD

EARTH STONE

















BRASS

TRUFFLE PIETRA











167 Handle Options









PORTLAND OAK

HENLEY OAK

TUSCAN WALNUT

ESPRESSO

RECLAIMED OAK

BLONDE OAK

Warming Woods

MAYFIELD OAK

OAK

FLORENCE OAK

ALASKAN OAK

Step 4

Define your handle style



MODERN METALLIC HANDLES











EDGE PULL HANDLES CUP AND KNOB HANDLES

Explore... Glorious Greens

CURIOUS ABOUT HOW TO MAKE THIS TRENDY HUE WORK FOR YOUR SPACE? LOOK NO FURTHER. THIS PALETTE PROVES THAT GREEN IS ONE OF THE MOST VERSATILE COLOUR OPTIONS THERE IS!

SEA SALT

BEACH HOUSE

BISCUIT

SAGE GREEN

) | |\/E

NEW FOREST

PINE GREEN

EVERGREEN

HUNTER GREEN













Milano Levante Marble STONE EFFECT WORKTOP





Bloomsbury Sage Green SILK PAINTED SLIM SHAKER DOOR

Bloomsbury *Olive*SILK PAINTED SLIM SHAKER DOOR

Milano Carrara Marble
STONE EFFECT WORKTOP AND SPLASHBACK









Bloomsbury Sage Green SILK PAINTED SLIM SHAKER DOOR

Bloomsbury Olive
SILK PAINTED SLIM SHAKER DOOR















The Signature Collection

Bar Dresser with Bi-Fold Doors

340MM DEPTH OPTION IN PORTLAND OAK



Hawksmoor Beach House ASH PAINTED FAUX IN-FRAME DOOR

Hawksmoor Sea Salt

Milano Levante Marble
STONE EFFECT WORKTOP AND SPLASHBACK











Marlborough Hunter Green SILK PAINTED SHAKER DOOR

Marlborough Farringdon Grey SILK PAINTED SHAKER DOOR

Milano Levante Marble
STONE EFFECT WORKTOP AND SPLASHBACK

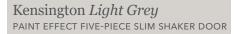








Kensington *Pine Green*PAINT EFFECT FIVE-PIECE SLIM SHAKER DOOR



Milano Levante Marble
STONE EFFECT WORKTOP AND SPLASHBACK











Hardwick New Forest
ASH PAINTED SLIM SHAKER DOOR

Hardwick *Highland Stone*ASH PAINTED SLIM SHAKER DOOR







Portland Oak



Hardwick New Forest
ASH PAINTED SLIM SHAKER DOOR















Sutton New Forest SILK FLAT SLAB DOOR

Lumina Highland Stone HIGH GLOSS FLAT SLAB DOOR



Ligna Florence Oak
wood effect worktop

Metalix *Copper* splashваск







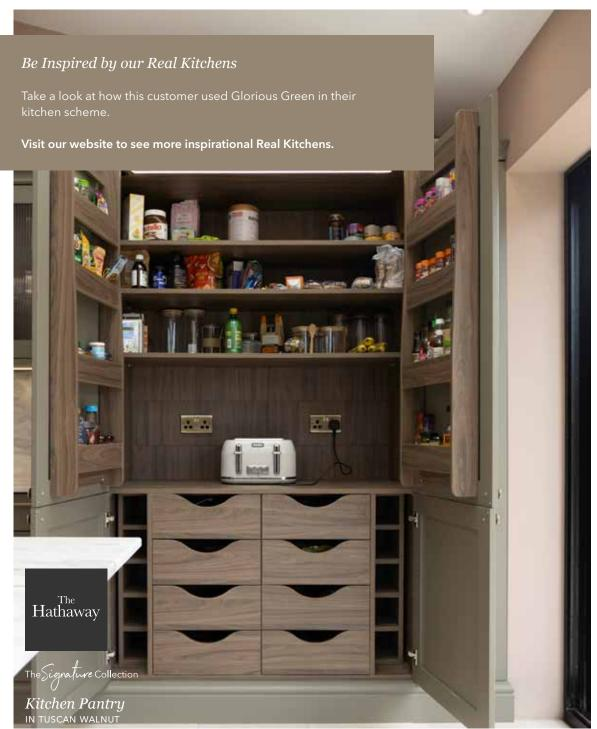
Oxwich New Forest
GRAINED PAINTED FLAT SLAB DOOR

Oxwich Farringdon Grey Grained Painted flat Slab door





















The Signature Collection
Wine Drawers

IN PORTLAND OAK



Be Inspired by our Real Kitchens

Take a look at how this customer used Glorious Green in their kitchen scheme.

Visit our website to see more inspirational Real Kitchens.









Explore... The Warm Palette

THE WARM PALETTE IS THE PERFECT STARTING POINT TO CREATE A PLEASANT AND STYLISH DESIGN. MIX COLOURS SUCH AS HIGHLAND STONE AND LAVA TO CREATE A NEUTRAL, YET STRIKING LOOK WITHIN A STATEMENT TWO-TONE KITCHEN. ALTERNATIVELY, CHOOSE A BASE TONE AND THEN LAYER WITH ONE OF OUR MORE VIBRANT COLOURS AND ADD TEXTURE TO GIVE A BOLD, YET COHESIVE LOOK.

IVORY

HERITAGE GREY

CHALK

HIGHLAND STONE

FARRINGDON GREY

STONE GREY

SUNSET

CLAY

LAVA

BURNT UMBER





Padstow Highland Stone
MATT FIVE-PIECE SHAKER DOOR











Hardwick *Lava*ASH PAINTED SLIM SHAKER DOOR

Hardwick *Highland Stone*ASH PAINTED SLIM SHAKER DOOR

Milano Levante Marble
MARBLE EFFECT WORKTOP

Tuscan Walnut







Hardwick *Lava*ASH PAINTED SLIM SHAKER DOOR

Hardwick *Highland Stone*ASH PAINTED SLIM SHAKER DOOR

Milano Levante Marble
MARBLE EFFECT WORKTOP

Tuscan Walnut











Kensington Highland Stone
PAINT EFFECT FIVE-PIECE SLIM SHAKER DOOR













Amalfi Sunset SMOOTH LACQUERED FLAT SLAB DOOR









Sutton Burnt Umber SILK FLAT SLAB DOOR



Sutton Highland Stone SILK FLAT SLAB DOOR

Milano Arctic Frost
STONE EFFECT DOOR AND WORKTOP












Sutton Highland Stone SILK FLAT SLAB DOOR

Marlborough Lava
SILK PAINTED SHAKER DOOR














Lumina Highland Stone
HIGH GLOSS FLAT SLAB DOOR









Sutton Highland Stone SILK FLAT SLAB DOOR















Sutton Farringdon Grey SILK FLAT SLAB DOOR









Sutton Farringdon Grey SILK FLAT SLAB DOOR







Metalix *Brass*









Sutton Farringdon Grey
SILK FLAT SLAB DOOR













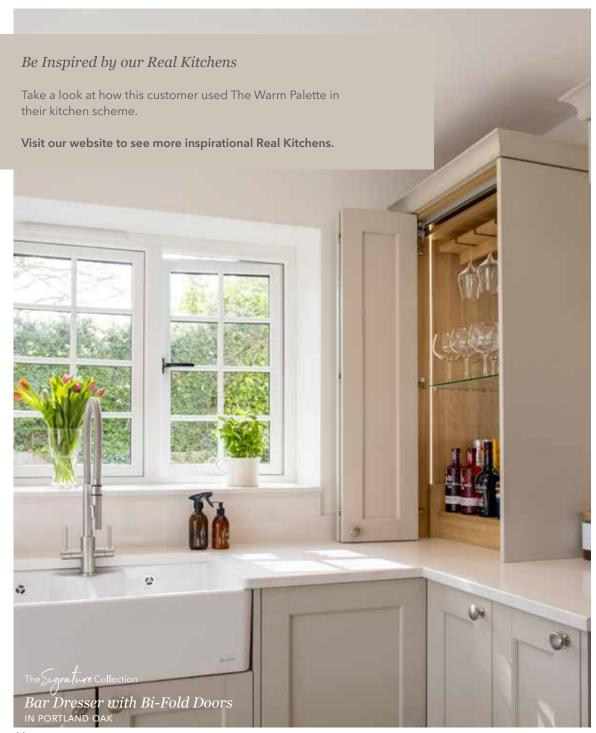






















Be Inspired by our Real Kitchens

Take a look at how this customer used The Warm Palette in their kitchen scheme.

Visit our website to see more inspirational Real Kitchens.







Explore... Rosy Radiance

CONSIDER A SOFT SHADE THAT EXUDES WARMTH, SUCH AS AUTUMN BLUSH, OR GO FOR SOMETHING COMPLETELY DIFFERENT AND OPT FOR A HINT OF ROSSO OR CLARET TO ADD A SPLASH OF WARM COLOUR TO YOUR NEW KITCHEN SCHEME. MULBERRY

WISTERIA

DUSTY PINK

/INTAGE POSE

AUTUMN BLUSH

CLARET

ROSSO





Oslo *Vintage Rose* grained painted micro shaker door







Amalfi *Dusty Pink*SMOOTH LACQUERED FLAT SLAB DOOR

Amalfi Rosso smooth lacquered flat slab door

Madoc Tuscan Walnut

WOOD EFFECT FLAT SLAB DOOR

Ligna Farmhouse Oak

Tuscan Walnut
CABINETRY AND MATCHING HANDLES





Amalfi *Dusty Pink*SMOOTH LACQUERED FLAT SLAB DOOR

Amalfi Rosso smooth lacquered flat slab door

Madoc Tuscan Walnut

WOOD EFFECT FLAT SLAB DOOR

Ligna Farmhouse Oak

Tuscan Walnut
CABINETRY AND MATCHING HANDLES





Bloomsbury Vintage Rose SILK PAINTED SLIM SHAKER DOOR









Amalfi Rosso smooth lacquered flat slab door

Amalfi Scots Grey SMOOTH LACQUERED FLAT SLAB DOOR











Ashbourne Mulberry ASH PAINTED SHAKER DOOR

Ashbourne *Graphite*ASH PAINTED SHAKER DOOR




Tuscan Walnut










Hardwick *Mulberry* ash painted slim shaker door

Hardwick Wisteria

Hardwick Light Grey
ASH PAINTED SLIM SHAKER DOOR




















Be Inspired by our Real Kitchens

Take a look at how this customer used Rosy Radiance in their kitchen scheme. As seen in **Good Homes Magazine.**

Visit our website to see more inspirational Real Kitchens.











Explore... The Cool Palette

THE COOL PALETTE IS FABULOUSLY VERSATILE AND LENDS ITSELF TO MANY DIFFERENT LOOKS. MAKE A REAL STATEMENT AND CHOOSE TO GO SUPER DARK OR CONSIDER SCOTS GREY, MIXED WITH A TEXTURED FINISH SUCH AS MILANO LEVANTE MARBLE, FOR A CALM AND COOL IMPACT!

WHITE

SCOTS GREY

LIGHT GREY

DUST GREY

CHARCOAL

GRAPHITE

ONYX



Oslo Onyx Grained painted micro shaker door

Oslo *Highland Stone*GRAINED PAINTED MICRO SHAKER DOOR













Hardwick *Light Grey*ASH PAINTED SLIM SHAKER DOOR





Marlborough *Dust Grey* silk painted shaker door



Marlborough Light Grey SILK PAINTED SHAKER DOOR















CABINETRY



Sutton Light Grey
SILK FLAT SLAB DOOR















Lumina Graphite













Sutton Dust Grey












Amalfi Onyx smooth lacquered flat slab door










Amalfi Onyx
SMOOTH LACQUERED FLAT SLAB DOOR











Larna Scots Grey
PAINT EFFECT FLAT SLAB DOOR

Larna Graphite
PAINT EFFECT FLAT SLAB DOOR

Madoc Tuscan Walnut wood effect flat slab door

Milano Carrara Marble
MARBLE EFFECT WORKTOP







Roma Light Grey
SILK PAINTED J-PULL DOOR

Roma White
SILK PAINTED J-PULL DOOR









Italia White
HIGH GLOSS J-PULL DOOR

Italia Light Grey
HIGH GLOSS J-PULL DOOR









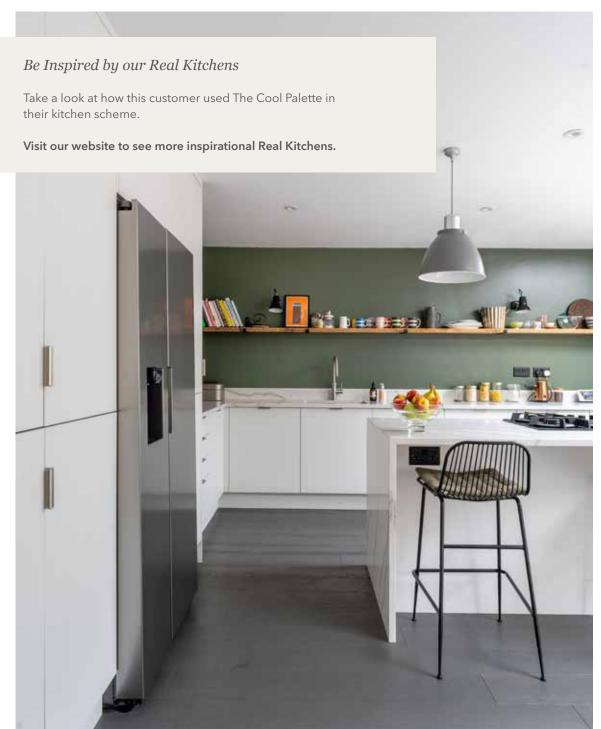
Lumina Light Grey
HIGH GLOSS FLAT SLAB DOOR












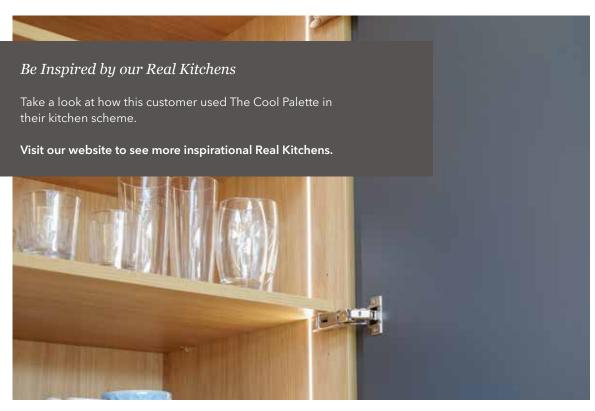


















Explore... Blissful Blues

PERFECT WHEN USED AS AN ACCENT, BLISSFUL BLUES CAN ADD DRAMA WHEN MIXED WITH WOODGRAIN AND STONE FINISHES, SUCH AS LIGNA AND MILANO. ENHANCE THE NATURAL APPEAL OF A PROPERTY BY OPTING FOR WINDSOR BLUE, OXFORD BLUE OR MOONLIGHT BLUE AND REALLY MAKE A STATEMENT!

COASTAL MIST

WINDSOR BLUE

HEATHER SLATE

OXFORD BLUE

INKWELL

MOONLIGHT BLUE




Hardwick Oxford Blue ash painted slim shaker door

Hardwick Farringdon Grey
ASH PAINTED SLIM SHAKER DOOR

Milano Levante Marble
MARBLE EFFECT WORKTOP AND UPSTAND










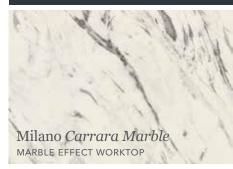
Hardwick Oxford Blue
ash painted slim shaker door







Padstow Moonlight Blue MATT FIVE-PIECE SHAKER DOOR











Hatfield Moonlight Blue
PAINT EFFECT CLASSIC SHAKER DOOR

Hatfield *Highland Stone*PAINT EFFECT CLASSIC SHAKER DOOR

Milano Arctic Frost
STONE EFFECT WORKTOP WITH
MATCHING UPSTANDS

Portland Oak

Ligna *Mayfield Oak* wood effect worktop







Hatfield Moonlight Blue

Hatfield *Highland Stone*PAINT EFFECT CLASSIC SHAKER DOOR

Milano Arctic Frost
STONE EFFECT WORKTOP WITH
MATCHING UPSTANDS

Portland Oak

Ligna Mayfield Oak
WOOD EFFECT WORKTOP










Ashbourne Windsor Blue ash painted shaker door

Ashbourne White
ASH PAINTED SHAKER DOOR











Marlborough Coastal Mis

Marlborough White SILK PAINTED SHAKER DOOR













Get the look...

Sutton Heather Slate SILK FLAT SLAB DOOR

Milano Carrara Marble

MARBLE EFFECT WORKTOP AND

MATCHING SPLASHBACK

Sutton Scots Grey SILK FLAT SLAB DOOR

Ligna *Mayfield Oak* wood effect worktop

Metalix *Brass* SPLASHBACK AND MATCHING HANDLES









Get the look...

Roma Oxford Blue SILK PAINTED J-PULL DOOR

Roma Scots Grey
SILK PAINTED J-PULL DOOR

Milano Silver Shadow stone effect worktop

Ligna *Mayfield Oak* wood effect shelving









Get the look...

Sutton Heather Slate SILK FLAT SLAB DOOR

Lumina Scots Grey
HIGH GLOSS FLAT SLAB DOOR

Milano Levante Marble
MARBLE EFFECT WORKTOP AND
MATCHING SPLASHBACK

Madoc Blonde Oak
WOOD EFFECT FLAT SLAB DOOR

Metalix Aluminium

SPLASHBACK AND MATCHING HANDLES








Be Inspired by our Real Kitchens

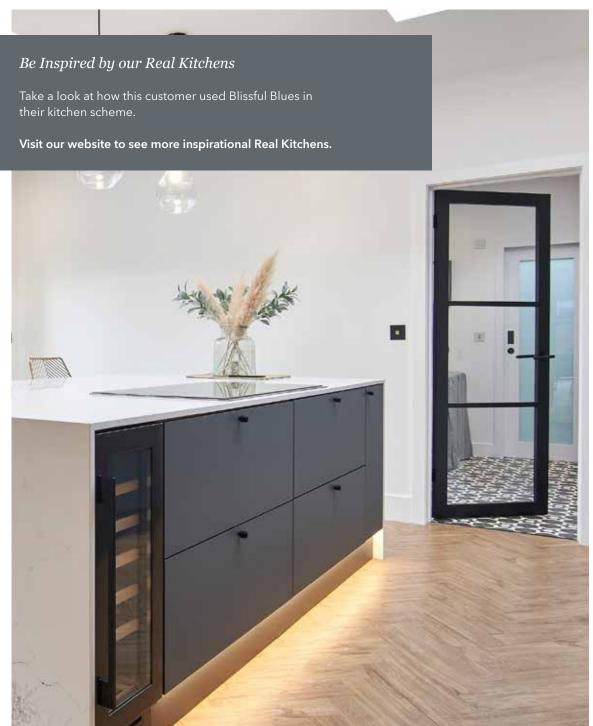
Take a look at how this customer used Blissful Blues in their kitchen scheme.

Visit our website to see more inspirational Real Kitchens.













Beauty is more than skin deep

Quintessentially Masterclass, The Signature Collection is so much more than a range of highly desirable and iconic pieces of furniture. It is a lifestyle choice, committed to giving you the best possible experience when selecting what goes into your new kitchen.

A range of innovative and iconic, design-led storage solutions that are not only practical but beautifully bespoke in appearance. Which one will be your favourite?



The Cocktail Cabinet

The Connery evokes a sense of glamour and occasion. A timeless feature and a jewel of the kitchen, the cocktail cabinet will always be a true classic.

- ✓ Perfect for the committed cocktail connoisseur and party host
- ✓ Included internal lighting, as standard
- ✓ 1970mm height option



✓ Lifetime guarantee on all Blum moving parts

Width Options

500MM (SLIMLINE) 600MM (SLIMLINE)

800MM

900MM

1000MM

${\it Colour~Options}$















The Chef's Pantry

A quintessential storage feature that can be personalised to your needs, The Hathaway will quickly become your best friend in the kitchen.

- ✓ Perfect for the keen chef that needs all their store cupboard essentials in one easy-to-reach space
- ✓ Put prized possessions on show and create a statement with glass doors and shelving
- ✓ 1970mm and 2150mm height options. 1970mm only for glass door options



✓ Lifetime guarantee on all Blum moving parts

Width Options

400MM (SLIMLINE) 500MM (SLIMLINE) 600MM (SLIMLINE)

Colour Options











The Chef's Pantry

A quintessential storage feature that can be personalised to your needs, The Hathaway will quickly become your best friend in the kitchen.

- ✓ Included internal lighting, as standard
- ✓ Put prized possessions on show and create a statement with glass doors and shelving
- \checkmark 3 options with glass doors
- ✓ 2 options with full height range doors
- ✓ 1970mm height options.



✓ Lifetime guarantee on all Blum moving parts

Width Options

500MM (SINGLE DOOR) 600MM (SINGLE DOOR)

1000MM

1200MM















The Corner Pantry

A twist on the classic corner pantry, The Lansbury is a stand-out feature that will assist you with all of your organisational needs.

- ✓ Perfect for a busy lifestyle that requires maximum storage space
- ✓ Consider your perfect walk-in pantry available in all of our cabinet colour options to match your kitchen design perfectly
- ✓ Included internal lighting, as standard
- ✓ Choose to add a spice rack and wine rack for further personalisation



✓ Lifetime guarantee on all Blum moving parts

Height Options

1970MM

2150MM

Colour Options

13 CABINET COLOURS









Internal Drawer Larder

If you want the ultimate kitchen storage, look no further than SpaceTower. One of the main benefits is the easy access from every angle – you can reach every item with complete ease. Perfect for the modest kitchen that needs to maximise storage space.

- ✓ Included internal lighting, as standard
- ✓ 1825mm, 1970mm, 2150mm height options



✓ Lifetime guarantee on all Blum moving parts

Width Options

300MM (SLIMLINE)

400MM (SLIMLINE) 500MM (SLIMLINE)

600MM (SLIMLINE)

800MM

900MM

1000MM

${\it Colour~Options}$















The Pull-Out Larder

A storage system that is strong, versatile and flexible. MagnaSpace will carry vastly more weight than alternative wirework systems and suit the needs of the most demanding of spaces and the most discerning of customers.

- ✓ Perfect for the meticulous organiser who desires all their essentials to be in one, easy to reach place
- √ 1250mm, 1825mm, 1970mm, 2150mm tall height options



✓ Lifetime guarantee on all Blum moving parts

Base and Tall Width Options

150MM (BASE ONLY) 300MM 400MM 500MM

Colour Options

















LINEAPLUS

Widest Drawer and Wall Units

Create a stunning modern design with our widest ever cabinets. Available up to 2 meters wide, Linea base and lift up wall cabinets allow you to create an individual stand out design within your kitchen. LineaPlus are the widest, deepest drawers on the market. They have to be seen to be believed!

✓ Available ranges: Amalfi, Deco, Larna, Ligna, Lumina, Madoc, Sutton. Metalix and Milano are available up to 1.2m wide



✓ Lifetime guarantee on Blum all moving parts

Width Options

1200MM

1600MM

1800MM

2000MM

Linea Drawer Box Options








*INCLUDING LINEAPLUS











Integrated Bin System

The VelaBin is the perfect solution for all kitchen waste and laundry needs.

- ✓ Perfect for the waste conscious household
- ✓ Nine waste bin configurations
- ✓ One laundry bin configuration
- ✓ Boasts the heaviest load and largest capacity on the market



✓ Lifetime guarantee on all moving parts

Width Options

600MM* 500MM (40L, 64L OR 400MM (40L OR 64L) 84L) 600MM (EXTRA

700MM

800MM

*Laundry VelaBin only available in a 600mm option


Drawer Box Options

DEEP)















The Breakfast Dresser

The key features you must know about our breakfast dresser:

- ✓ Integrated drawer for coffee pods, teaspoons, teabags and other morning essentials
- ✓ Enough space to include your favourite coffee machine
- ✓ Hook your favourite mugs and cups into place, so they are always accessible
- ✓ 340mm or 600mm depth options
- ✓ Included internal lighting, as standard
- ✓ Bi-fold doors
- ✓ Lifetime guarantee on all moving parts

Height Options

1210MMFOR 40MM
WORKTOPS

1220MMFOR 30MM
WORKTOPS

1230MMFOR 20MM
WORKTOPS

1250MM FOR STANDALONE USE

Width Options

600MM WITH TWO BI-FOLD

DOORS

1200MM WITH FOUR BI-FOLD DOORS











The Bar Dresser

The key features you must know about our bar dresser:

- √ Two-tier bottle shelves, perfect for displaying your favourite drinks
- √ Hanging wine glass storage
- ✓ Mirrored-effect back and glass shelf
- ✓ 340mm depth options
- ✓ Included internal lighting, as standard
- ✓ Bi-fold doors
- ✓ Lifetime guarantee on all moving parts

Height Options

1210MM

FOR 40MM WORKTOPS **1220MM**FOR 30MM
WORKTOPS

1230MMFOR 20MM
WORKTOPS

1250MM FOR STANDALONE USE

Width Options

600MM

WITH TWO WITH TWO BI-FOLD BOORS

1200MM WITH FOUR BI-FOLD DOORS











The Display Dresser

The key features you must know about our display dresser:

- √ Three glass shelves
- ✓ Mirrored-effect back
- ✓ 340mm depth options
- ✓ Included internal spot lighting, as standard
- ✓ Bi-fold doors
- ✓ Lifetime guarantee on all moving parts



Height Options

1210MMFOR 40MM
WORKTOPS

1220MM FOR 30MM WORKTOPS

1230MMFOR 20MM
WORKTOPS

1250MM FOR STANDALONE USE

Width Options

600MM WITH TWO BI-FOLD

DOORS

1200MM WITH FOUR BI-FOLD DOORS









The Country Dresser

The key features you must know about our breakfast dresser:

- ✓ Enough space to include your favourite coffee machine, kettle or toaster
- ✓ Two 36mm shelves
- ✓ Direct access to the worktop
- ✓ 340mm or 600mm depth options
- ✓ Included internal lighting, as standard
- ✓ Bi-fold doors
- ✓ Lifetime guarantee on all moving parts

Height Options

1210MM

FOR 40MM WORKTOPS **1220MM**FOR 30MM
WORKTOPS

1230MMFOR 20MM
WORKTOPS

1250MM FOR STANDALONE USE

Width Options

600MM

WITH TWO BI-FOLD DOORS 1200MM WITH FOUR BI-FOLD DOORS

Cabinet Colour Options



TUSCAN WALNUT



Cabinets with Bi-Fold Doors

Cabinets with bi-fold doors are both a design statement and a practical addition to any kitchen space. Having doors that don't protrude into walking spaces is a luxurious feature when you're tight on space. Throw open the doors to new possibilities with bi-fold door options and you'll never need to compromise on style with our comprehensive offering.

- ✓ Perfect for tight spaces and a minimalist design
- ✓ Available in base cabinets, wall cabinets, tall cabinets and corner cabinet options
- ✓ Lifetime guarantee on all moving parts







Wall and Base Bi-Fold Cabinets

FIVE WIDTH OPTIONS

THREE WALL HEIGHT OPTIONS

Tall Bi-Fold Larder Cabinets

FIVE WIDTH OPTIONS

THREE HEIGHT OPTIONS

Cabinets with Sliding Doors

Our sliding door cabinets are a great alternative to standard doors. The side-to-side mechanism stops doors protruding into walking spaces and soft close makes them a pleasure to use. They come with the benefit of internal lighting for added practicality and a wow factor that will bring a unique look to your home.

- ✓ Perfect for tight spaces and a minimalist design
- \checkmark Included internal lighting, as standard
- ✓ Available ranges: Larna, Deco, Madoc, Milano and Ligna
- ✓ Lifetime guarantee on all moving parts

Height Options

288MM

360MM

575MM

720MM

Width Options

1200MM

1600MM

1800MM

2000MM







Utility and Laundry Room Organisation


Whilst the kitchens are the heart of our homes, utility rooms provide a practical workstation for the house, a dedicated area for laundry and space for other messy household chores. A well-planned utility room caters for washing baskets, ironing boards and vacuum cleaners. Our brand-new internal divider with dedicated ironing board storage ensures everything is perfectly stored when not in use.

- ✓ Dedicated ironing board storage
- ✓ Available for 500mm and 600mm cabinet widths
- ✓ Available for 1970mm and 2150mm larder heights



✓ Lifetime guarantee on all Blum moving parts

Visit our website to find out more.







Utility and Laundry Room Organisation

A Boot Room is an elegant transition from outdoors to indoors. Having a dedicated space ensures that you and your family's outdoor apparel remains at the ready within a moment's notice of a new outdoor adventure.

Available in our full palette of painted kitchen colours, as well as many of our other popular ranges, this really is a fabulous way of adding a little more luxury to your home, whilst seamlessly connecting the kitchen and utility areas.

Visit our website to find out more.







Three Drawer Finish Options

The key features you must know about our drawer options:

- ✓ Portland Oak, Tuscan Walnut and Legrabox R-Design options hold 40kg in a standard drawer and 70kg in a pan drawer
- ✓ Feather light glide with soft-close as standard



✓ Lifetime guarantee on all Blum moving parts



















Thirteen Cabinet Colour Options











Wine Storage Options











Kitchen Island Design Options

















Classic Design Features















Classic Design Features













Modern Design Features














Modern Design Features





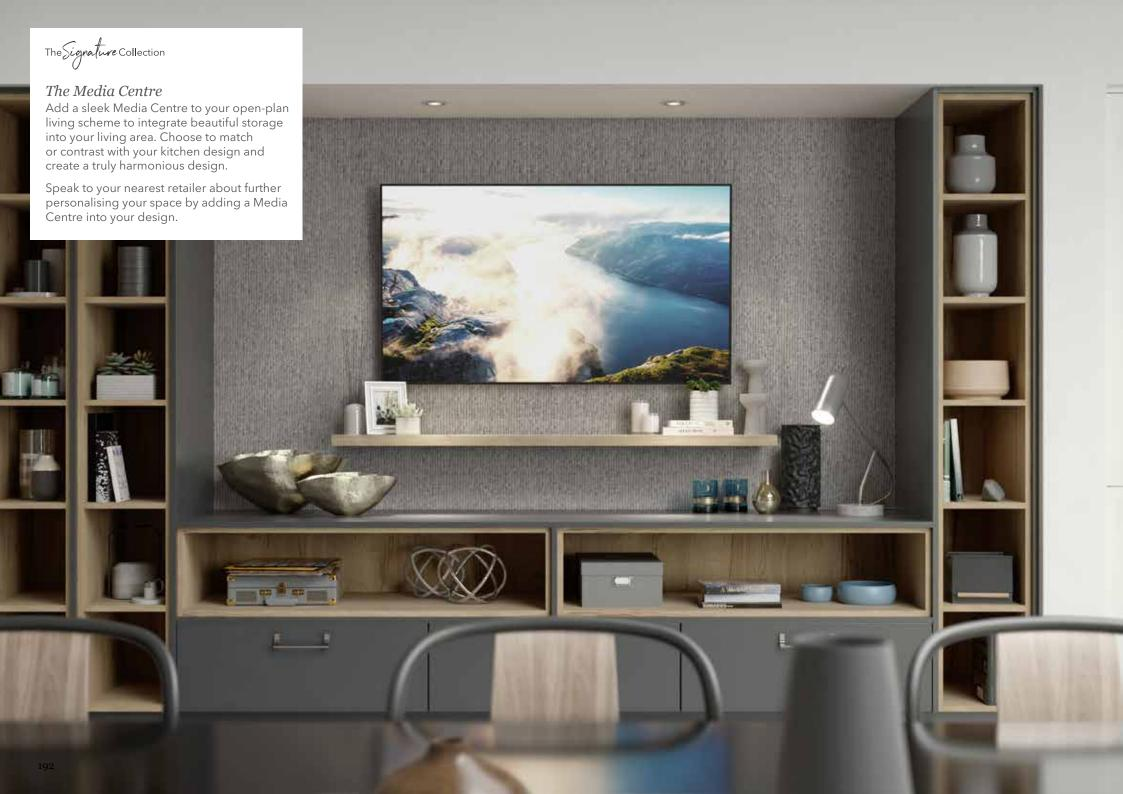






TCHING TUSCAN WALNUT HANDLE OPTIONS





Choose boldly. Why not?

We have taken you on a journey of colour, texture and finish. Along the way, we have explored how to mix and match different shades to create design statements that are personal to you. Maybe you've already found your winning colour combination. Was it our Warm Greys that caught your attention, or did you perhaps find yourselves captivated by our Blissful Blues?

There's no need to worry if you haven't yet found the dream combination to stop you in your tracks. The following pages will allow you to view all of our kitchen ranges, from Modern to Classic, as well as the compelling colour and texture options we have available.

Choose your colour. Choose your finish. **Choose Masterclass.**

Larna



- MFC flat slab door
- Horizontal grain paint effect to front and back of door
- 1mm ABS edging
- 18mm thick flat slab door





LIGHT GREY









STONE GREY

GRAPHITE

Ligna



- MFC flat slab door
- 18mm thick with matching decor front and back
- 1mm matching ABS edge









FARMHOUSE

OAK

FLORENCE OAK ALASKAN OAK MAYFIELD OAK

LIGNA ALSO AVAILABLE:

- ✓ Matching splashbacks
- ✓ Matching upstands
- ✓ Matching 40mm cut and edged worktops

Lumina



- 18mm MDF flat slab door
- High gloss acrylic face
- 1mm radius to external edges
- The reverse of the door has a textured finish
- Matching ABS solid edging
- Choose from a matching or













HERITAGE GREY







NUTMEG

HIGHLAND STONE STONE GREY

'duo' glass effect edge



WHITE





Madoc



- MFC flat slab door
- Vertical grain structure to front and back
- 1mm matching ABS edge, PUR glued
- 18mm thick flat slab door



BLONDE OAK



PORTLAND OAK HENLEY OAK







OAK





URBAN SUEDE

Sutton



- MDF core flat slab door
- 'Silk' finished cold pressed front face
- 1mm 'Silk' ABS edging
- 1mm soft radius corners and edges
- The door has a matching reverse
- Doors and drawers 18.5mm thick
- Choose from a matching or Birch Ply effect edge



WHITE







HEATHER SLATE



WILLOW





NEW FOREST AUTUMN BLUSH







MATCHING ABS EDGE

Deco



- MFC flat slab door
- 18mm thick with lifelike decor to the front and a smooth back
- 1mm ABS edging



SILVER OXIDE

BURNT UMBER COASTAL MIST





INKWELL

PORCELANA SILVER

PORCELANA

GOLD

Oxwich

- 5
- MDF slab door
- Painted in a polyester paint to front, back and all edges
- Vertical grain texture
- Doors and drawers 18mm thick

ALSO AVAILABLE IN


✓ Our primed option so that you can paint your new kitchen in any colour your heart desires!



Amalfi



- A smooth, velvet-to-touch, lacquered flat slab door
- 1mm ABS edge
- Melamine finish to the reverse
- Doors and drawers are 18.6mm thick
- Stain resistant and easy to clean



196

Italia



- MDF slab with J-pull handle design
- 2mm radius to edges
- Over painted in a high gloss finish
- Melamine finish to the reverse
- Doors and drawers are 22mm thick



Milano



- MDF flat slab door
- 18mm frontage decor laminated front and reverse (19.2mm finished size)
- 1mm ABS edging




















MILANO ALSO AVAILABLE:

- ✓ Matching splashbacks
- ✓ Matching upstands
- ✓ Matching 20mm cut and edged worktops

Roma


- 6
- MDF slab door with J-pull handle design
- Painted in a super smooth 'Silk' polyester paint to front, back and all edges
- Doors and drawers 22mm thick



Metalix



- MDF flat slab door
- 18mm core with silver laminated reverse (19.2mm finished size)
- Laminated front finished with aluminium metallic foil with vertical brushed effect
- 1mm 3D metallic finish edging



METALIXALSO AVAILABLE:

- ✓ Matching splashbacks
- ✓ Matching upstands

198

Hatfield



- 22mm thick MDF five-piece shaker with small V joint detail
- Classic moulded frame
- A vinyl wrapped door with a grained finish
- Drawer fronts are solid slab design.
- Pan drawer fronts are shaker style design.



Kensington



- 22mm thick MDF five-piece slim shaker
- 60mm stiles and rails
- A vinyl wrapped door with a grained finish
- Drawer fronts are solid slab design
- Pan drawer fronts are shaker style design.



Padstow



- 22mm thick MDF five-piece shaker
- 75mm stiles and rails
- A vinyl wrapped door with a matt finish
- Drawer fronts are solid slab design
- Pan drawer fronts are shaker style design.



4

Ashbourne



- 20mm thick square solid Ash frame door with 85mm stiles and rails with an internal mould
- Veneered centre panel
- Grain structure visible through painted surface
- Drawer fronts are a solid slab design

ALSO AVAILABLE IN

✓ A primed option so that you can paint your new kitchen in any colour your heart desires!



Bloomsbury



- 18.5mm MDF door with 60mm slim shaker design
- Painted in a super smooth 'Silk' polyester paint to front, back and all edges
- Drawer fronts are a solid slab design
- Doors and drawers 18.5mm thick



Hardwick



- 20mm thick, solid Ash frame slim shaker door with 75mm stiles and shallow recess Ash veneer centre panel
- Drawer fronts up to 175mm are a solid slab design, drawer fronts 283mm and higher are a shaker design
- Grain structure visible through painted surface

ALSO AVAILABLE IN

✓ Our primed option so that you can paint your new kitchen in any colour your heart desires!



Marlborough



- 18.5mm MDF door with 90mm shaker design
- Painted in a super smooth 'Silk' polyester paint to front, back and all edges
- Drawer fronts are a solid slab design
- Doors and drawers 18.5mm thick



Clifton



- 20mm thick, solid Ash frame faux in-frame effect door with 75mm stiles and shallow recess Ash veneer centre panel
- Drawer fronts up to 175mm are a solid slab design, drawer fronts 283mm and higher are a shaker design
- Grain structure visible through painted surface

ALSO AVAILABLE IN

✓ Our primed option so that you can paint your new kitchen in any colour your heart desires!



Hawksmoor



- 20mm thick square solid Ash frame faux in-frame effect door with 85mm stiles and rails with an internal mould
- Veneered centre panel
- Grain structure visible through painted surface
- Drawer fronts are a solid slab design

ALSO AVAILABLE IN

✓ A primed option so that you can paint your new kitchen in any colour your heart desires!



Oslo



- 21mm thick, solid Ash frame micro shaker door with 25mm stiles and 17mm Ash veneer centre panel
- All size drawer fronts are a shaker design
- Grain structure visible through painted surface

ALSO AVAILABLE IN

✓ Our primed option so that you can paint your new kitchen in any colour your heart desires!



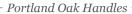
Perfect Pairings


CHOOSING YOUR PERFECT HANDLES

When choosing your kitchen handles, you will want to make sure that they reflect your personality and elevate your kitchen style.

Whether you prefer a seamless look by matching your handles to Portland Oak or Tuscan Walnut cabinetry, or you want to make a bold statement with eye-catching gold or black knurled handles, our perfectly paired collection has something for everyone, with 167 stunning options to explore.

To see more of our handle advice and options, please visit our website.











Tuscan Walnut Handles









Knurled Handles








































Thinking inside of the box

OUR CABINETRY

How we live in our homes is evolving. Space-saving and easy to use storage solutions remain at the top of our wish lists, so we have torn up the rule book and opened the door to new opportunities.

Our cabinets are easy to use and offer you more space. By eliminating the need for old fashioned centre posts that appear inside most kitchen cabinets, we maximise every bit of available space and have increased the storage capacity by up to 30%!

Why not take a look at your current kitchen to fully appreciate the aesthetic and practical benefits that our market leading cabinetry can bring to your home?



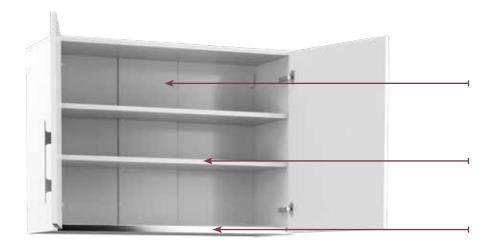
✓ Lifetime guarantee on all Blum moving parts




✓ 10-year warranty on cabinetry



√ 3-year warranty on door frontages and decor panels





No Centre Post

INCREASED SPACE, EASY ACCESS TO THE FULL WIDTH OF THE CABINET AND MORE USER FRIENDLY

Deeper Cabinets our standard wall cabinets offer 30% more storage capacity

Cabinet Rigidity

THE ALUMINIUM PROFILE PROVIDES
ADDED STABILITY AND SECURITY FROM
ITEMS FALLING OUT OF THE CABINET

Solid Cabinets

OUR CABINETS ARE BUILT TO LAST, WITH 18MM TOP AND BACK PANELS FOR ADDED STRENGTH AND STABILITY

No Centre Post

INCREASED SPACE, EASY ACCESS TO THE FULL WIDTH OF THE CABINET AND MORE USER FRIENDLY

Deeper Cabinets

OUR STANDARD BASE CABINETS OFFER 17% MORE USEABLE SHELF SPACE

Streamlined Hinge

SUPERIOR INLINE HINGE NOW OFFERS AN IMPROVED AESTHETIC VIEW

Cabinet Stability

SIX CABINET LEGS WITH SUPERIOR FIXINGS FOR INCREASED CABINET STRENGTH



Range Finder

ASHBOURNE BLOOMSBURY 14-17, 80-81 CLIFTON 102-103 DECO 110-111 HARDWICK 24-27, 42-45, 86-87, 98-99, 129-133 HATFIELD 11-14, 136-139 HAWKSMOOR 18-19 ITALIA 118-119 KENSINGTON 22-23, 46-47 LARNA 108-109, 114-115 LIGNA 28-29, 50-51, 60-61, 64-65, 76-79, 104-105, 144-145 LUMINA 28-29, 54-55, 106-107, 120-121, 148-149 MADOC 48-49, 56-65, 74-79, 114-115 MARLBOROUGH 20-21, 52-53, 100-101, 142-143 METALIX 28-29, 50-51, 55-56, 60-61, 64-65, 104-105, 144-145 MILANO 28-29, 50-51, 54-57, 60-63, 104-107, 120-121, 134-137, 144-145 OSLO 73-75, 95-97 OXWICH 30-31 PADSTOW 39-41, 134-135 ROMA 116-117, 146-147	AMALFI	48-49, 76-79, 82-83, 110-113
CLIFTON 102-103 DECO 110-111 HARDWICK 24-27, 42-45, 86-87, 98-99, 129-133 HATFIELD 11-14, 136-139 HAWKSMOOR 18-19 ITALIA 118-119 KENSINGTON 22-23, 46-47 LARNA 108-109, 114-115 LIGNA 28-29, 50-51, 60-61, 64-65, 76-79, 104-105, 144-145 LUMINA 28-29, 50-51, 60-61, 64-65, 76-79, 104-105, 144-145 MADOC 48-49, 56-65, 74-79, 114-115 MARLBOROUGH 20-21, 52-53, 100-101, 142-143 METALIX 28-29, 50-51, 55-56, 60-61, 64-65, 104-105, 144-145 OSLO 73-75, 95-97 OXWICH 30-31 PADSTOW 39-41, 134-135 ROMA 116-117, 146-147	ASHBOURNE	84-85, 140-141
DECO 110-111 HARDWICK 24-27, 42-45, 86-87, 98-99, 129-133 HATFIELD 11-14, 136-139 HAWKSMOOR 18-19 ITALIA 118-119 KENSINGTON 22-23, 46-47 LARNA 108-109, 114-115 LIGNA 28-29, 50-51, 60-61, 64-65, 76-79, 104-105, 144-145 LUMINA 28-29, 54-55, 106-107, 120-121, 148-149 MADOC 48-49, 56-65, 74-79, 114-115 MARLBOROUGH 20-21, 52-53, 100-101, 142-143 METALIX 28-29, 50-51, 55-56, 60-61, 64-65, 104-105, 144-145 OSLO 73-75, 95-97 OXWICH 30-31 PADSTOW 39-41, 134-135 ROMA 116-117, 146-147	BLOOMSBURY	14-17, 80-81
HARDWICK 24-27, 42-45, 86-87, 98-99, 129-133 HATFIELD 11-14, 136-139 HAWKSMOOR 18-19 ITALIA 118-119 KENSINGTON 22-23, 46-47 LARNA 108-109, 114-115 LIGNA 28-29, 50-51, 60-61, 64-65, 76-79, 104-105, 144-145 LUMINA 28-29, 54-55, 106-107, 120-121, 148-149 MADOC 48-49, 56-65, 74-79, 114-115 MARLBOROUGH 20-21, 52-53, 100-101, 142-143 METALIX 28-29, 50-51, 55-56, 60-61, 64-65, 104-105, 144-145 MILANO 28-29, 50-51, 54-57, 60-63, 104-107, 120-121, 134-137, 144-145 OSLO 73-75, 95-97 OXWICH 30-31 PADSTOW 39-41, 134-135 ROMA 116-117, 146-147	CLIFTON	102-103
HATFIELD 11-14, 136-139 HAWKSMOOR 18-19 ITALIA 118-119 KENSINGTON 22-23, 46-47 LARNA 108-109, 114-115 LIGNA 28-29, 50-51, 60-61, 64-65, 76-79, 104-105, 144-145 LUMINA 28-29, 54-55, 106-107, 120-121, 148-149 MADOC 48-49, 56-65, 74-79, 114-115 MARLBOROUGH 20-21, 52-53, 100-101, 142-143 METALIX 28-29, 50-51, 55-56, 60-61, 64-65, 104-105, 144-145 OSLO 73-75, 95-97 OXWICH 30-31 PADSTOW 39-41, 134-135 ROMA 116-117, 146-147	DECO	110-111
HAWKSMOOR 18-19 ITALIA 118-119 KENSINGTON 22-23, 46-47 LARNA 108-109, 114-115 LIGNA 28-29, 50-51, 60-61, 64-65, 76-79, 104-105, 144-145 LUMINA 28-29, 54-55, 106-107, 120-121, 148-149 MADOC 48-49, 56-65, 74-79, 114-115 MARLBOROUGH 20-21, 52-53, 100-101, 142-143 METALIX 28-29, 50-51, 55-56, 60-61, 64-65, 104-105, 144-145 MILANO 28-29, 50-51, 54-57, 60-63, 104-107, 120-121, 134-137, 144-145 OSLO 73-75, 95-97 OXWICH 30-31 PADSTOW 39-41, 134-135 ROMA 116-117, 146-147	HARDWICK	24-27, 42-45, 86-87, 98-99, 129-133
ITALIA 118-119 KENSINGTON 22-23, 46-47 LARNA 108-109, 114-115 LIGNA 28-29, 50-51, 60-61, 64-65, 76-79, 104-105, 144-145 LUMINA 28-29, 54-55, 106-107, 120-121, 148-149 MADOC 48-49, 56-65, 74-79, 114-115 MARLBOROUGH 20-21, 52-53, 100-101, 142-143 METALIX 28-29, 50-51, 55-56, 60-61, 64-65, 104-105, 144-145 MILANO 28-29, 50-51, 54-57, 60-63, 104-107, 120-121, 134-137, 144-145 OSLO 73-75, 95-97 OXWICH 30-31 PADSTOW 39-41, 134-135 ROMA 116-117, 146-147	HATFIELD	11-14, 136-139
KENSINGTON 22-23, 46-47 LARNA 108-109, 114-115 LIGNA 28-29, 50-51, 60-61, 64-65, 76-79, 104-105, 144-145 LUMINA 28-29, 54-55, 106-107, 120-121, 148-149 MADOC 48-49, 56-65, 74-79, 114-115 MARLBOROUGH 20-21, 52-53, 100-101, 142-143 METALIX 28-29, 50-51, 55-56, 60-61, 64-65, 104-105, 144-145 MILANO 28-29, 50-51, 54-57, 60-63, 104-107, 120-121, 134-137, 144-145 OSLO 73-75, 95-97 OXWICH 30-31 PADSTOW 39-41, 134-135 ROMA 116-117, 146-147	HAWKSMOOR	18-19
LARNA 108-109, 114-115 LIGNA 28-29, 50-51, 60-61, 64-65, 76-79, 104-105, 144-145 LUMINA 28-29, 54-55, 106-107, 120-121, 148-149 MADOC 48-49, 56-65, 74-79, 114-115 MARLBOROUGH 20-21, 52-53, 100-101, 142-143 METALIX 28-29, 50-51, 55-56, 60-61, 64-65, 104-105, 144-145 MILANO 28-29, 50-51, 54-57, 60-63, 104-107, 120-121, 134-137, 144-145 OSLO 73-75, 95-97 OXWICH 30-31 PADSTOW 39-41, 134-135 ROMA 116-117, 146-147	ITALIA	118-119
LIGNA 28-29, 50-51, 60-61, 64-65, 76-79, 104-105, 144-145 LUMINA 28-29, 54-55, 106-107, 120-121, 148-149 MADOC 48-49, 56-65, 74-79, 114-115 MARLBOROUGH 20-21, 52-53, 100-101, 142-143 METALIX 28-29, 50-51, 55-56, 60-61, 64-65, 104-105, 144-145 MILANO 28-29, 50-51, 54-57, 60-63, 104-107, 120-121, 134-137, 144-145 OSLO 73-75, 95-97 OXWICH 30-31 PADSTOW 39-41, 134-135 ROMA 116-117, 146-147	KENSINGTON	22-23, 46-47
LUMINA 28-29, 54-55, 106-107, 120-121, 148-149 MADOC 48-49, 56-65, 74-79, 114-115 MARLBOROUGH 20-21, 52-53, 100-101, 142-143 METALIX 28-29, 50-51, 55-56, 60-61, 64-65, 104-105, 144-145 MILANO 28-29, 50-51, 54-57, 60-63, 104-107, 120-121, 134-137, 144-145 OSLO 73-75, 95-97 OXWICH 30-31 PADSTOW 39-41, 134-135 ROMA 116-117, 146-147	LARNA	108-109, 114-115
MADOC 48-49, 56-65, 74-79, 114-115 MARLBOROUGH 20-21, 52-53, 100-101, 142-143 METALIX 28-29, 50-51, 55-56, 60-61, 64-65, 104-105, 144-145 MILANO 28-29, 50-51, 54-57, 60-63, 104-107, 120-121, 134-137, 144-145 OSLO 73-75, 95-97 OXWICH 30-31 PADSTOW 39-41, 134-135 ROMA 116-117, 146-147	LIGNA	28-29, 50-51, 60-61, 64-65, 76-79, 104-105, 144-145
MARLBOROUGH 20-21, 52-53, 100-101, 142-143 METALIX 28-29, 50-51, 55-56, 60-61, 64-65, 104-105, 144-145 MILANO 28-29, 50-51, 54-57, 60-63, 104-107, 120-121, 134-137, 144-145 OSLO 73-75, 95-97 OXWICH 30-31 PADSTOW 39-41, 134-135 ROMA 116-117, 146-147	LUMINA	28-29, 54-55, 106-107, 120-121, 148-149
METALIX 28-29, 50-51, 55-56, 60-61, 64-65, 104-105, 144-145 MILANO 28-29, 50-51, 54-57, 60-63, 104-107, 120-121, 134-137, 144-145 OSLO 73-75, 95-97 OXWICH 30-31 PADSTOW 39-41, 134-135 ROMA 116-117, 146-147	MADOC	48-49, 56-65, 74-79, 114-115
MILANO 28-29, 50-51, 54-57, 60-63, 104-107, 120-121, 134-137, 144-145 OSLO 73-75, 95-97 OXWICH 30-31 PADSTOW 39-41, 134-135 ROMA 116-117, 146-147	MARLBOROUG	H 20-21, 52-53, 100-101, 142-143
OSLO 73-75, 95-97 OXWICH 30-31 PADSTOW 39-41, 134-135 ROMA 116-117, 146-147	METALIX	28-29, 50-51, 55-56, 60-61, 64-65, 104-105, 144-145
OXWICH 30-31 PADSTOW 39-41, 134-135 ROMA 116-117, 146-147	MILANO	28-29, 50-51, 54-57, 60-63, 104-107, 120-121, 134-137, 144-145
PADSTOW 39-41, 134-135 ROMA 116-117, 146-147	OSLO	73-75, 95-97
ROMA 116-117, 146-147	OXWICH	30-31
· · · · · · · · · · · · · · · · · · ·	PADSTOW	39-41, 134-135
CUITTON 20 20 E0 E2 E4 /2 404 40E 400 400 444 44E 440 440	ROMA	116-117, 146-147
30110N 28-29, 30-33, 30-63, 104-105, 108-109, 144-145, 148-149	SUTTON	28-29, 50-53, 56-63, 104-105, 108-109, 144-145, 148-149



Your Dream Kitchen

Can I buy directly from Masterclass Kitchens?

We manufacture our kitchen furniture and only supply via a network of approved and appointed kitchen specialists who possess the knowledge and skills needed to ensure you get the very best from your new Masterclass kitchen. They will be able to show you displays, samples and colour swatches of our products and design and install a kitchen to suit your budget.

Where can I find a Masterclass Kitchens retailer?

The first step of your journey to purchasing your Masterclass kitchen is to visit one of our approved platinum partner kitchen specialists. With new retailers opening up across the UK, your Masterclass retailer should never be too far away.

You can find their details at: masterclasskitchens.co.uk/retailers

What is the Masterclass Kitchens warranty?

All Masterclass kitchens carry a warranty to provide you with complete peace of mind.

Conditions apply, please refer to the website for our terms and conditions.

masterclasskitchens.co.uk/product-tlc







How can I contact Masterclass Kitchens?

If you have a query and want to contact us, please email:

hello@masterclasskitchens.co.uk.

Visit our website to explore our range of kitchens, all things Masterclass and find your local retailer at masterclasskitchens.co.uk.

How can I find more inspiration from Masterclass Kitchens?

Take a look at our website to see our latest kitchen inspiration and ideas:

masterclasskitchens.co.uk/inspiration

Alternatively, follow us on social media to keep up to date with latest trends, ideas and inspiration.











Environmentally Responsible

Our Brochure

By using PEFC paper, we are supporting sustainably managed forests globally. The PEFC logo ensures that the paper comes from sustainably managed forests and recycled and controlled sources. For more information on PEFC-labelled products, visit pefc.org

We use the paper-certified Carbon Neutral by the World Land Trust's Carbon Balanced Programme. The World Land Trust is an international conservation charity that offsets carbon emissions by purchasing and preserving high-value conservation land. For more information, visit carbonbalancedpaper.com

The inks used are vegetable oil based ensuring the brochures are suitable for recycling. Our printing partner holds the environment accreditation ISO 14001.

Our brochures are 100% kerbside recyclable.







100% RECYCLABLE

Our Kitchens

The board we use to create our kitchen cabinets is FSC® certified.

This means we support the conservation of wood as a resource. As a renewable material, it is sustainable; and nature-friendly management ensures the preservation of these areas. This is why we give priority to the processing of wood from certified forests. All wood purchased is monitored with a strict control process within the scope of the EUTimberReg and other forest certification systems.

We only work with FSC® and PEFC accredited forests, which are managed to the highest environmental, social and economic standards. Our supplier is the largest user of recycled material in the wood-based panel industry and focus on preserving the resource of wood.

Recycled wood makes up approximately 40% of a panel. Combined with material sourced by the forestry team, boards are made entirely from waste wood materials. We aim to use quality products that are fit for purpose with as little impact as possible on the environment in terms of waste pollution and energy use.

All packaging used to protect our kitchens during transit and installation, including any plastic banding, is fully recyclable and suitable for kerbside collection.

Please remember that whilst every care is taken to accurately represent the colours in this brochure, as a result of variables in the photographic and printing processes, they may vary from the actual product. The best way to make your final decision on colour and finish is to visit your local retailer who can provide actual samples. Also, as wood is a natural material, the colour, pattern of the grain and the finish may vary. F&OF.



Est. 1975. Made in the U.K.

masterclasskitchens.co.uk